This project has received funding from the European Union's Horizon 2020 research and innovation programme under grant agreement N^0 691768





E-catalogs of BIM objects for the PVSITES products

Project report

CADCAMATION

December 2017



www.pvsites.eu



Summary

This deliverable summarizes the current state for the digital catalog - eCatalog - of PVSITES BIM objects for the PVSITES products in its pre-commercial version to date (M23) and its related exploitable results. It characterizes the distinctive functionalities, connections, maturity levels and steps needed to maximize exploitation, market uptake and commercialization. It is part of WP7 (BIPV software tool) and specifically of T7.2 "BIM objects for PVSITES products".

Acknowledgements

The work described in this publication has received funding from the European Union's Horizon 2020 research and innovation programme under grant agreement N^o 691768.

The present report was mainly prepared by PVSITES project partner CADCAMATION. The report was originally submitted to the European Commission as Project Deliverable D7.5 in December 2017.

Disclaimer

This document reflects only the authors' view and not those of the European Community. This work may rely on data from sources external to the members of the PVSITES project Consortium. Members of the Consortium do not accept liability for loss or damage suffered by any third party as a result of errors or inaccuracies in such data. The information in this document is provided "as is" and no guarantee or warranty is given that the information is fit for any particular purpose. The user thereof uses the information at its sole risk and neither the European Community nor any member of the PVSITES Consortium is liable for any use that may be made of the information.

© Members of the PVSITES Consortium



About the PVSITES project

PVSITES is an international collaboration co-funded by the European Union under the Horizon 2020 Research and Innovation program. It originated from the realisation that although building-integrated photovoltaics (BIPV) should have a major role to play in the ongoing transition towards nearly zero energy buildings (nZEBs) in Europe, the technology in new constructions has not yet happened. The cause of this limited deployment can be summarised as a mismatch between the BIPV products on offer and prevailing market demands and regulations.

The main objective of the PVSITES project is therefore to drive BIPV technology to a large market deployment by demonstrating an ambitious portfolio of building integrated solar technologies and systems, giving a forceful, reliable answer to the market requirements identified by the industrial members of the consortium in their day-to-day activity.

Coordinated by project partner Tecnalia, the PVSITES consortium started work in January 2016 and will be active for 3.5 years, until June 2019. This document is part of a series of public reports summarising the consortium's activities and findings, available for download on the project's website at <u>www.pvsites.eu</u>.



The PVSITES consortium:



Contents

Ac	know	ry ledgements ner	2
1	EXE	CUTIVE SUMMARY	6
	1.1	Description of the deliverable content and purpose	
	1.2	Relation with other activities in the project	
	1.3	Abbreviation list	
2	INTR	ODUCTION & METHODOLOGY	8
	2.1	Specifications	
	2.2	Software coding	. 10
		CIFICATIONS FOR THE BIM OBJECTS OF PVSITES PRODUCTS (BETA VERSION, DMMERCIAL VERSION)	
	3.1	General framework for the PVSITES BIM objects	. 11
	3.2	General framework for the PVSITES eCatalog of BIM objects	. 13
	3.3	X1-X4 Products: FLISOM BIM objects	
	3.4	X5-X6 Products: ONYX Solar BIM objects	
	3.5 3.6	X9-X11 Products: TECNALIA BIM objects (on-going) WEBSERVICE #5: on line eCatalog (on-going)	
4		ULTS – OVERVIEW OF THE PRE-COMMERCIAL VERSION	
	4.1	US and development statement (pre-commercial version)	
5	CON	CLUSIONS	.21
6	REFE	ERENCES	.22



Tables

Table 1.1: Relation between current deliverable and other activities in the project	6
Table 3.1: List of Users Stories to specify the PVSITES eCatalog of BIM objects	11
Table 4.1: Expanded view of the US registration list as "ER table" for the software use before nex	t
task	20

Figures

Figure 2.1: User Story process	9
Figure 2.2: AGILE development	
Figure 3.1: BIM objects general framework (http://www.xmind.net/m/ACPq)	
Figure 3.2: PVSITES eCatalog global framework	.14
Figure 3.3: FLISOM CIGS submodule (specifications)	
Figure 3.4: FLISOM CIGS submodule (eCatalog) and real appearance as a module	
Figure 3.5: FLISOM CIGS modules (eCatalog opened for use in CRICURSA demo site)	
Figure 3.6: ONYX Solar Modules Specifications and appearance (X5-X6 products)	.17
Figure 3.7: ONYX Solar back contact X6 modules (eCatalog opened for use in TECNALIA demo	
site)	.17
Figure 3.8: General view of low-c c-Si skylight system integrated with 20° inclination. (3D sketches	3
from TECNALIA)	



1 EXECUTIVE SUMMARY

1.1 Description of the deliverable content and purpose

This deliverable summarizes the current state for the digital catalog - eCatalog - of PVSITES BIM objects for the PVSITES products in its pre-commercial version to date (M23) and its related exploitable results. It characterizes the distinctive functionalities, connections, maturity levels and steps needed to maximize exploitation, market uptake and commercialization. It is part of WP7 (BIPV software tool) and specifically of T7.2 "BIM objects for PVSITES products".

T7.2 activities will continue all along the project duration with the development of enhanced versions of the eCatalog, web services through the platform and the final commercial version of the BIPV tool. These activities are documented in this deliverable (D7.5). They constitute a research and development effort to create BIPV virtual objects (3D, parametric and BIM ready), challenged by testing activities (real projects, real objects) and real data comparison to ensure readiness towards market entry, and at the same time advising on the development routes to increase the strengths while limiting the weaknesses of the technical and economic models linked to digital simulation and prediction.

The deliverable content is all about virtualization of PVSITES products (called "BIM objects"), software and BIM specifications, users interfaces and development process (AGILE and SCRUM methodologies).

The description of the BIM objects themselves is made through screenshots of the user interface and mind mapping graphs.

1.2 Relation with other activities in the project

Table 1.1 depicts the main links of this deliverable to other activities (work packages, tasks, deliverables, etc.) within PVSITES project. The table should be considered along with the current document for further understanding of the deliverable contents and purpose.

Project activity	Relation with current deliverable					
T7.1	T7.1 provides a standalone simulation tool for BIPV services developed with a SaaS strategy (SOA). The PVSITES simulator is able to dialog with the PVSITES online platform to perform 3D display for the scene, main outcomes from simulation, in line with the users' needs (watch, check, share) and the manufacturers' innovations and objectives on the market					
T1.1	Market and stakeholder analysis and needs					
T1.4	Competence analysis, identification and management of exploitation results					
T1.7	Commercialization, replication plan and market uptake					
T1.8 Global risk analysis and mitigation						
WP2 From market and legal requirements to system specifications (BEAR)						
WP8 – D8.2	Large scale demonstration and assessment of BIPV systems in real buildings. Modelling of the demo buildings with BIPV systems					

Table 1.1: Relation between current deliverable and other activities in the project



1.3 Abbreviation list

- AEC: Architecture, Engineering and Construction
- BIM: Building Information Modelling
- BIM Object: digital counterpart of a real PVSITES product
- BIPV: Building Integrated Photovoltaic
- CMS: Content Management System
- DoA: Description of Action
- ER: Exploitation Results
- eCatalog: Digital library of PVSITES products (BIM objects)
- GUI: Graphical User Interface
- nZEB: Nearly Zero Energy Buildings
- PV: Photovoltaic
- SaaS: Software as a Service
- SOA: Service Oriented Architecture
- SPEC: Technical specification
- UI: User Interface
- US: User Story
- WP: Work Package
- ZEB: Zero Energy Buildings



2 INTRODUCTION & METHODOLOGY

BIM objects as a means to integrate CAD software and BIM processes are today a new trend and a real opportunity for parametric modeling of various products, but still a challenge for energy modeling and simulation issues. Because of the lack of BIM objects for BIPV products, CADCAMation, as WP7 leader, is making use of its strong experience in BIM software development to innovate with BIPV components generator/configurator and virtual workspace integration to provide customizable services.

The aim is to create a specific PVSITES library, BIM ready, called "PVSITES eCatalog", to deal with the PVSITES software for simulation issues and with the PVSITES platform for webServices. This eCatalog will focus on PVSITES products specifications and performance, connected, on one hand to the manufacturers datasheets (WP3, WP4) and on the other hand to the PVSITES simulation tool (standalone solution, see D7.2). This library will specify and showcase BIM objects for PVSITES products. This means that it will provide the market with not sophisticated but user friendly and realistic virtual objects (featuring innovation through assembled virtual components such as cells, modules, tiles, glazing systems, framing, mounting and fixing devices). These BIM objects should perform technical but also architectural benefit in the same interface to bridge the gap between BIPV products manufacturers, architects and owners.

The specific objectives for the PVSITES BIM objects and task T7.2 are the following:

- To develop the next generation of graphical user interfaces (GUIs) and configurators of BIM objects dealing with every upstream BIPV issues (WP2, from market and legal requirements to system specifications);
- To bridge the gap between BIPV products manufacturers and system designers (WP3, WP4, WP5, WP6) using integrated dynamic simulation provided by the PVSITES software;
- To provide users of leading BIM software in the market (Autodesk REVIT® as the first one) with BIM ready BIPV objects to integrate and improve the master digital workspace from the earliest phase of the project;
- To implement innovative services inspired by the Business Model analysis done in WP1 of PVSITES project (D1.13, M12).

2.1 Specifications

We use a slight and fast methodology to specify and develop BIM objects related to the PVSITES software in the same time: AGILE/SCRUM process:

- 1. First are the Users Stories (US): the experts express their wishes and the way they consider each functionality, each result and report;
- 2. The US are written or gathered by CADCAMation, and transmitted to the development manager, and then reviewed, discussed and validated;
- The development team starts to design GUI and code in the same time as every US are turned into SPECIFICATIONS (Procedures>Documents>Recordings); these specifications are updated as often as needed following the PVSITES real products iterations;
- 4. As the PVSITES software is pushed forward through chronologic iterations, and versions, the BIM objects follow the same flow, sticking to the PVSITES Management Plan (and mainly to WP8 "Large scale demonstration and assessment of BIPV systems in real buildings");



5. Modelling and simulation of the demo buildings with PVSITES eCatalog. The development process is live and never ends until the end of the project.

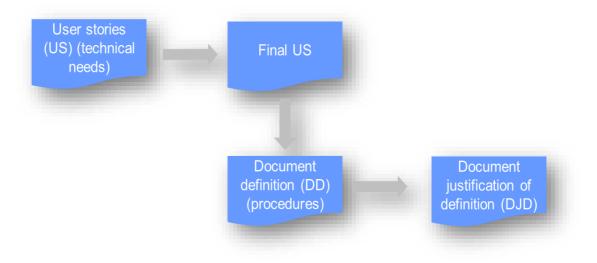


Figure 2.1: User Story process

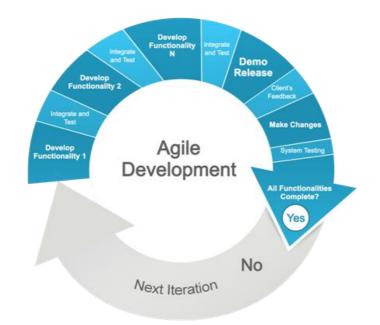


Figure 2.2: AGILE development



2.2 Software coding

The baseline for the design and the coding work comes from the requirements definition, software design and the models implemented in the software. CADCAMation translates the models and GUIs into C++ language, JavaScript, webGL for dynamic 3D interfaces, json exporter, and optimizes the performance regarding the SaaS requirements.

BIM connection: Autodesk REVIT® connection is developed through dedicated plugin technology which is a specialty of CADCAMation team. This plugin should parameterize brand new REVIT families of PVSITES BIM objects in dynamic mode from the contextual simulation workspace.

Debugging and alpha testing (CADCAMation)

As a key stage of software development, a rigorous testing process is carried out for <u>each version</u>, in order to check the compliance with the established requirements and the rest of features that are essential for the quality of the final service. Bugs within the code are traced and corrected. Performance against requirements, as well as connection procedures, databases, and even support documentation, webinars, will be tested as soon as they will be implemented.

External Beta testing (every early adopter)

Early adopters coming from our dissemination process with an "end-user" profile will generate continuous feedback. They will be interviewed not only on results and technical features, but also on easiness-of-use, realistic uses cases and suggestions from improvement within commercial issues.

This data collection is aimed at feeding our improvement process and business modeling.



3 SPECIFICATIONS FOR THE BIM OBJECTS OF PVSITES PRODUCTS (BETA VERSION, PRE-COMMERCIAL VERSION)

The following US are a summary of the preliminary list of User Stories, specifications and issues that are currently being developed and constitute the vision of the partners. Each US is assigned to a manager who is responsible for providing information and updates on the writing, defining the steps needed to reach full commitment with the development team and testing it eventually with selected experts. This AGILE process is managed and supported by CADCAMation.

#	TASK	User Story	US Manager	
2.1	T7.2	General framework for the PVSITES BIM objects	CADCAMATION	
2.2	2.2 T7.2 General framework for the PVSITES eCatalog		CADCAMATION	
2.3	2.3 T7.2 X1-X4 Products: FLISOM BIM objects		CADCAMATION	
2.4	2.4 T7.2 X5-X6 Products: ONYX Solar BIM objects		CADCAMATION	
2.5	.5 T7.2 X9-X11 Products: TECNALIA BIM objects		CADCAMATION	
2.6	T7.2	WEBSERVICE #5: on line eCatalog	CADCAMATION	

Table 3.1: List of Users Stories to specify the PVSITES eCatalog of BIM objects

3.1 General framework for the PVSITES BIM objects

In their pre-commercial version, the PVSITES BIM objects are designed and embedded within the PVSITES simulation software (standalone). The full BIM potential will be developed as soon as the real products and the related physical models will be validated in real conditions.

The general framework next page describes how a BIM object is generated.

As a summary:

<u>STEP#1 - CELL EDITOR</u>: at cell level, all the parameters needed to display the aesthetical appearance and electrical production are set;

<u>STEP#2 – GLASS/INTERLAYER EDITOR</u>: defines the glazing system and calculates its optical and thermal performance according to the relevant European standards;

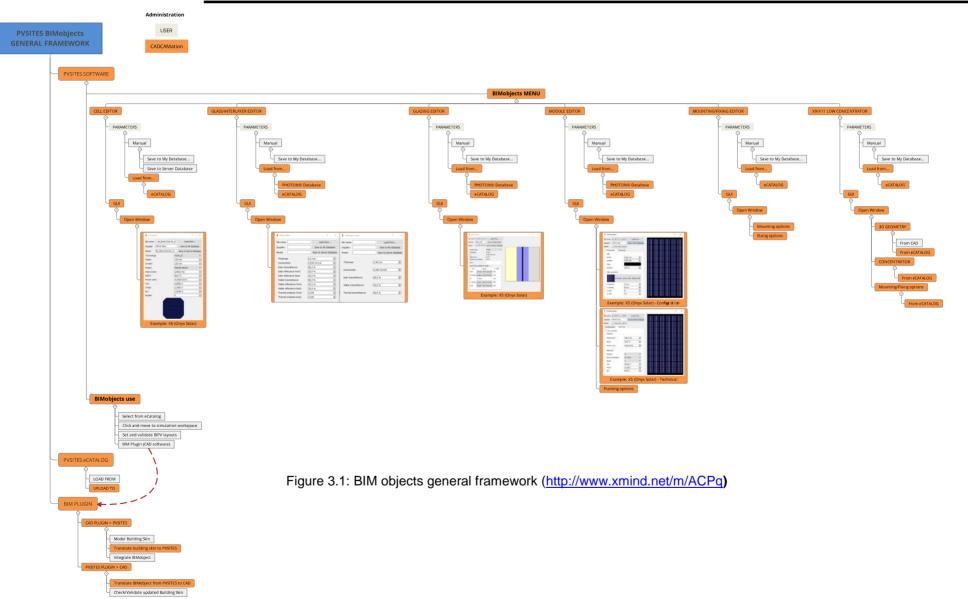
<u>STEP#3 - GLAZING EDITOR</u>: defines the glazing system including the cell distribution and calculates its optical and thermal properties according to the applicable European standards.

<u>STEP#4 - MODULE/FRAMING EDITOR</u>: at module level, every required parameter is set so as to display aesthetical appearance, building integration, electrical production, thermal, daylight and visual gains;

<u>STEP#5 - MOUNTING/FIXING EDITOR</u>: for BIM readiness issues, a specific mounting/fixing configurator must be developed to bridge the gap between PV layout and building structure.

<u>BIM connection</u>: once generated in the contextual workspace of PVSITES software, in Production Information Management mode, also validated in realistic integration on a building skin, the PVSITES objects should be translated into compatible parametric objects within CAD solutions, in central position in most of BIM processes. This is made possible only in native coding, i.e. through dedicated plugin. For instance, we started developing Autodesk REVIT[®] plugin as a commercial priority.





E-catalogs of BIM objects for the PVSITES products



3.2 General framework for the PVSITES eCatalog of BIM objects

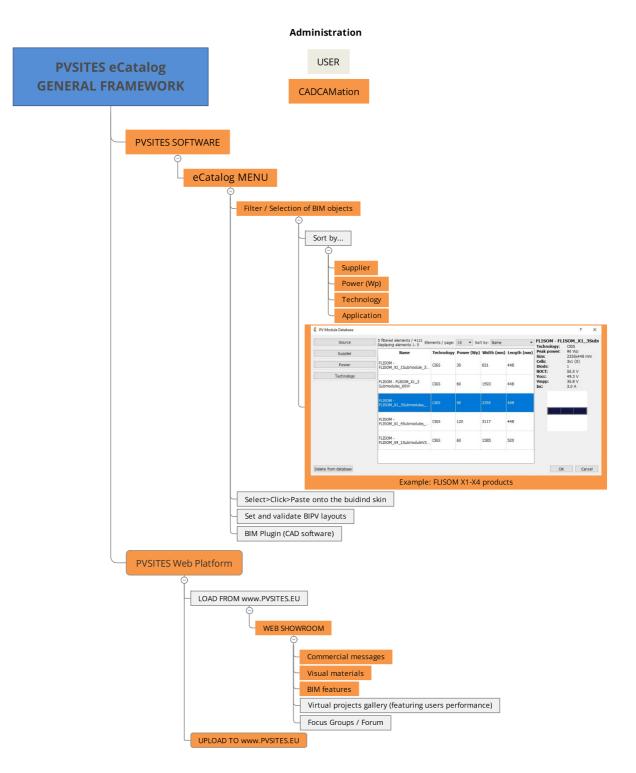
In its pre-commercial version, the PVSITES eCatalog is designed and embedded within the PVSITES simulation software (stand alone). The full potential will be performed through the Web platform of services (PUBLIC), and will be developed as soon as the real products and the related physical models will be validated in real conditions.

The general framework in next page describes how the eCatalog should be managed.

As a summary:

- <u>eCatalog MENU inside PVSITES Software</u>: a specific menu enables showcasing the PVSITES BIM objects and allows the user to sort them to perform various strategies for the project;
- <u>eCatalog on the WEB</u>: more effort is put to showcase virtual PVSITES products and their performance, innovation, attractiveness for ZEB/nZEB projects. This is a part of the PVSITES web platform of services coupled or embedded in the official PVSITES website;
- Every commercial message and materials from the partners should be linked to the contextual use of specific PVSITES BIM objects within the BIM processes of the largest community of users.







3.3 X1-X4 Products: FLISOM BIM objects

The virtual PVSITES objects for FLISOM products have been developed all along the specification of real ones regarding demo sites issues.



At the end of M23 the pre-commercial version of the FLISOM part of the PVSITES eCatalog is achieved. The portfolio of FLISOM BIM objects is based on a unique SUBMODULE specification, due to CIGS technology features.

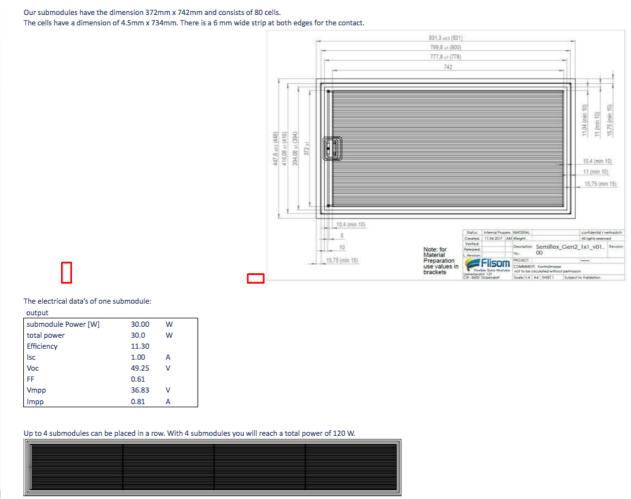


Figure 3.3: FLISOM CIGS submodule (specifications)

Within PVSITES software, this submodule equates to a cell. More feedback from real products is needed to adjust settings and at last to feature KPIs. Modules are generated from this unique submodule.



le name: FLISOM - 30W SubMoo	dule_SemiFlex_Gen2_X1_CIGS_372x742	Load from	and builden and an an an an an and an an an and and
upplier: FLISOM		Save to My Database	50
odel: 30W SubModule_Semi	Flex_Gen2_X1_CIG5_372x742	Save to Server Database	171
echnology:	CIGS	•	
/idth:	742 mm	*	
ength:	372 mm	\$	
hape:	Rectangle	v	
eak power:	30,0000 Wp	÷	
OCT:	50,0 °C	÷	
ower coef.:	0,0000 %/°C	÷	
oc:	49,2500 V	-	
mpp:	36,8300 V	\$	
ic:	1,0000 A	\$	
usses:	0	\$	

Figure 3.4: FLISOM CIGS submodule (eCatalog) and real appearance as a module

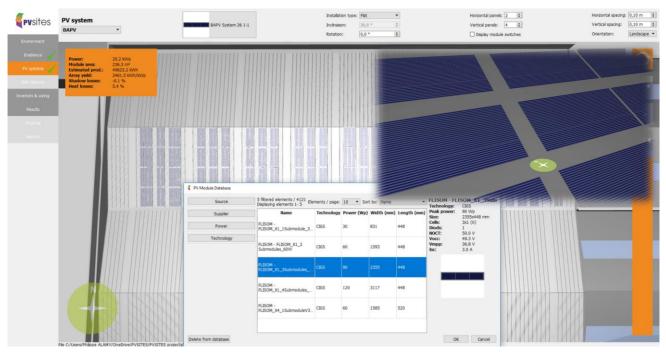


Figure 3.5: FLISOM CIGS modules (eCatalog opened for use in CRICURSA demo site)

3.4 X5-X6 Products: ONYX Solar BIM objects

The virtual PVSITES objects for ONYX Solar products have been developed all along the specification of real ones regarding demo sites issues.

At the end of M23 the pre-commercial version of the ONYX Solar part of the PVSITES eCatalog is achieved.



PHOTOVOLTAIC GLASS	1700 : 6" Mono	x 1000 Crystalline	PHOTOVOLTAIC GLASS	2250 : 5" Mono	x 750 Crystalline Back Contac
Electrical data to	- · · ·		Electrical date	· · ·	
Nominal peak power	260	P _{mpp} (Wp)	Nominal peak power	191.5	P _{mpp} (Wp)
Open-circuit voltage	40.60	V _{oc} (V)	Open-circuit voltage	41,60	V _{oc} (V)
Short-circuit current	8,45	I _{sc} (A)	Short-circuit current	5,70	I _{sc} (A)
Voltage at nominal power	31.50	V _{mpp} (V)	Voltage at nominal power	34,88	V _{mpp} (V)
Current at nominal power	8,28	I _{mpp} (A)	Current at nominal power	5,49	Impp (A)
Power tolerance not to exceed	±10	%	Power tolerance not to exceed	±10	%
STC: 1000 w/m², AM 15 and a cell tem	perature of 25°C, stat	pilized module state.	STC: 1000 w/m ² , AM 1.5 and a cell	temperature of 25°C,	stabilized module state.
Mechanico	al description		Mechan	ical description	on
Length	1700	mm	Length	2250	mm
Width	1000	mm	Width	750	mm
Thickness	13,8	mm	Thickness	13,8	mm
Surface area	1,70	sqm	Surface area	1,69	sqm
Weight	51,00	Kgs	Weight	50,63	Kgs
Cell type	6" Mono	Crystalline	Cell type	5" Mono	Crystalline Back Contact
No PV cells / Transparency degree	60	0% (Opaque)	No PV cells / Transparency degree	64	39%
Front Glass	6 mm	Hidden connections	Front Glass	6 mm	Tempered Glass Low-Iron
Rear Glass	6 mm	Tempered Glass+Black frit	Rear Glass	6 mm	Tempered Glass
Thickness encapsulation	1,80 mm	EVA Foils	Thickness encapsulation	1,80 mm	EVA Foils
Category / Color code			Category / Color code		
Junci	tion Box		Jul	nction Box	
Protection	IP65		Protection	IP65	
Wiring Section	2,5 mm² c	or 4,0 mm ²	WiringSection	2,5 mm ² o	or 4,0 mm ²
Li	mits			Limits	
Maximum system voltage	1000	Vsys (V)	Maximum system voltage	1000	Vsys (V)
Operating module temperature	-40+85	°C	Operating module temperature	-40+85	°C
Temperatur	e Coefficient	5	· · · · ·	ture Coefficie	
Temperature Coefficient of Pmpp	-0,451	%/°C	Temperature Coefficient of Pmpp	-0,30	%/°C
Temperature Coefficient of Voc	-0,361	%/°C	Temperature Coefficient of Voc	-1,74	mV/°C
Temperature Coefficient of Isc	+0,08	%/°C	Temperature Coefficient of Isc	3,50	mA/°C



Figure 3.6: ONYX Solar Modules Specifications and appearance (X5-X6 products)

Modules are generated from cells and glazing components within the BIM objects configurators.

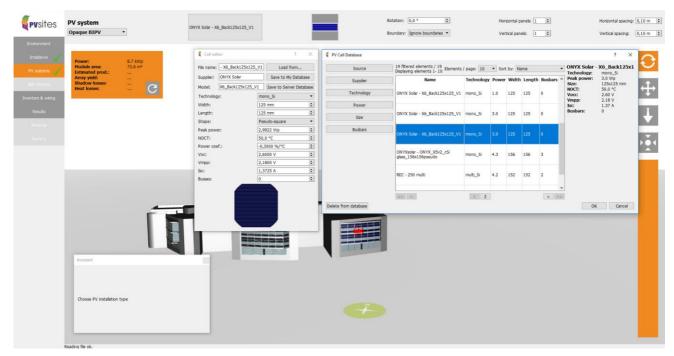


Figure 3.7: ONYX Solar back contact X6 modules (eCatalog opened for use in TECNALIA demo site)



3.5 X9-X11 Products: TECNALIA BIM objects (on-going)

The virtual PVSITES objects for low concentration c-Si Skylight products (innovation with TECNALIA) are still under development and we use 3D SketchUp® files and specific physical models from TECNALIA as sources for design and calculation.

At the end of M23 a pre-commercial version of BIM objects is not yet available. This product involves a very complex optical description whose translation into BIM is still under development.

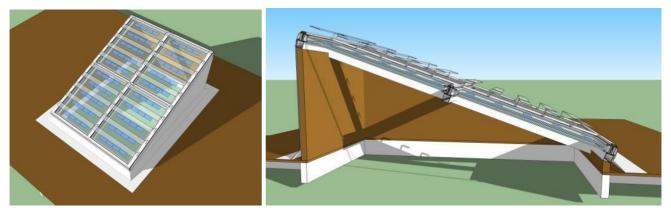


Figure 3.8: General view of low-c c-Si skylight system integrated with 20^o inclination. (3D sketches from TECNALIA)

3.6 WEBSERVICE #5: on line eCatalog (on-going)

The main issue for the PVSITES eCatalog is to be a pillar of the business strategy. Because BIM came to be the central focus towards digitization of building industry.

The "eCatalog" should bridge the gap between BIM workspaces for designers and techno-marketing dimension for manufacturers.

In fact, we decided to address both technical and marketing issues using the web platform as the first dynamic link between every stakeholder to a project.

The Webservice #5 (under development) aims at providing our users, community members, with the best focus on innovation in products regarding their project needs.

The "eCatalog" menu and page in the platform should showcase product innovation and address project needs in the same time.

A contextual assistant will guide the visitor through successful uses of PVSITES projects, best stories on real building (demo sites) and even virtual ones.

A questionnaire should ask for issues regarding architectural integration, regulation, sustainability and thermal performance, electrical production.

The platform should deliver a set of proposals with BIM objects and more information from manufacturers. The visitors should eventually be able to drag and drop the BIM objects into the virtual workspace (PVSITES software) of build their own eCatalog into the software.

Manufacturers should be connected to prescribers through a "ask for support" button or virtual assistant.

The web service will automatically synchronize the preferred BIMobjects between web platform and PVSITES software, using the user profile and learning from each case study.



4 RESULTS – OVERVIEW OF THE PRE-COMMERCIAL VERSION

In the following table, for each US (User Story) introduced above, more details are presented to establish the statement of the development of the current version of the eCatalog and guarantee a better visibility to the PVSITES consortium. Specifically, for each US we describe the innovative features under development, or already completed.



4.1 US and development statement (pre-commercial version)

Table 4.1: Expanded view of the US registration list as "ER table" for the software use before next task

#	TASK	User Story	US Manager	Completed features (Pre-commercial version)	Under development or expected (commercial version)
2.1	T7.2	General framework for the PVSITES BIM objects	CADCAMATION	 Structure implemented into the software BIM object editors/configurators completed 	 Product Information Manager (PIM) connected to the web platform Parameters enhancement BIM connection to CAD
2.2	T7.2	General framework for the PVSITES eCatalog	CADCAMATION	 Framework completed Prototype #1 under beta test (public) 	 Integration into the web platform Web development matching with business models towards final release
2.3	T7.2	X1-X4 Products: FLISOM BIM objects	CADCAMATION	 Prototypes #1 completed Simulation on demos sites completed (D8.2) 	Mounting/fixing editorBIM translation to CAD software
2.4	T7.2	X5-X6 Products: ONYX Solar BIM objects	CADCAMATION	 Prototypes #1 completed Simulation on demos sites completed (D8.2) 	Mounting/fixing editorBIM translation to CAD software
2.5	T7.2	X9-X11 Products: TECNALIA BIM objects	CADCAMATION	 Definition of prototype #1 completed Optical, geometrical and electrical specifications 	 Prototype #1 completed Simulation on demos sites completed
2.6	T7.2	WEBSERVICE #5: on line eCatalog	CADCAMATION	 User story validated Prototypes of page using WordPress[®] templates 	Virtual visit and showcasingContextual assistant



5 CONCLUSIONS

This deliverable reports the development framework of the PVSITES eCatalog of BIM objects, related to real PVSITES products from manufacturers and modeling issues at element and building level.

M23 statement for the early pre-commercial version focuses on graphical user interfaces (GUIs) and configurators of data within the PVSITES software to deliver crucial information to users.

Most of the User Stories have been identified, turned to specifications, and development is still ongoing. Main outcomes are:

- BIM object mode completed inside the PVSITES software, for X1 to X6 commercial products;
- First use cases completed on demo site using 3D modeling from architects; refer to D8.2 Result of modeling and BIPV strategies for every demo site;
- Pre-commercial version of PVSITES eCatalog is open to public use through web access.

The main objective now is to continue on improving the quality of the GUIs, standalone and into the web platform, specifying, developing and validating BIM objects compatibility between the PVSITES workspace (simulation) and the worldwide BIM community of CAD users, Autodesk REVIT[®] being the priority.



6 REFERENCES

- BIM object definition: The National Building Specification (NBS, UK) https://www.designingbuildings.co.uk/wiki/BIM_object
- [2] WEBGL: Khronos Group
- [3] JSON: JavaScript Object notation https://www.json.org/